

Project:	
Location:	
Item #:	
Quantity:	

Undercounter Freezers

UFS MODELS —

UFS-1-S7 UFS-2-S7

Stainless Steel Exterior and Interior.



Cabinet:

The cabinet front and doors are constructed of heavy gauge polished stainless steel to maintain an attractive appearance after years of heavy use. Foamed-in-place polyurethane insulation throughout the cabinet and doors ensures the ultimate in energy efficiency.

Doors:

The self-closing doors are securely mounted on rugged cam-lift hinges, which have a lifetime guarantee. Each door has self-adjusting magnetic gaskets for positive sealing action. Humidity control wires located around the door jamb prevent condensation from forming on the cabinet front and are concealed by a high impact, non-conductive thermal breaker strip. The interior door liner is constructed of stainless steel, which is easy to clean.

Shelving:

The heavy-duty wire shelve(s) are adjustable in one-inch increments. A wide door opening allows the use of a variety of optional plan slide types for 12"x20", 18"x26", and 14"x18" pans and trays.

Refrigeration System:

All components of the self-contained refrigeration system are contained within a side-mounted housing and concealed behind a louvered grille. All condensate water is disposed of automatically by the energy efficient condensate evaporator, no plumbing is required.

Standard Features

- · Dial Thermometer
- · Stainless Steel Case Front, Door(s) and Sides
- · Lifetime Heavy-Duty Cam Lift Hinges
- Adjustable Wire Shelve(s)
- · Adjustable Stainless Steel Legs
- Safety Grip Handle(s)
- Self-Adjusting Magnetic Door Gaskets
- · Plasticized Fin Coil
- · Condensate Automatically Evaporated
- Energy Efficient Refrigeration System with Automatic Defrost
- Environmentally Friendly R-404A Refrigerant

Optional Features and Accessories

- Stainless Steel Top and Back
- Adjustable Stainless Steel Wire Shelves
- Zinc Plate Wire Pan Slides
- Stainless Steel Wire Pan Slides
- 5" Diameter Heavy-Duty Swivel Casters
- Remote Model (Two Section Model Only)

Note: UFS models are not available with draw options.

Approvals:









Victory Refrigeration specification sheets are available online at www.victory-refrig.com.

CHARACTERISTICS	ONE SECTION	TW0 SECTION	TWO SECTION REMOTE	
Width, Overall	50 ½	77 ¹/4	60 ¹ / ₂	
Depth, Overall (incl. door)	32 ⁷ /s	32 7/8	32 7/8	
Height, Overall (incl. adj. legs)	34 1/2	34 1/2 34 1/2		
Height, Case with				
Stainless Steel Top (incl. adj. legs)	35 1/4	35 ¹ / ₄	35 1/4	
Depth, Door(s) Open 90°	55 ³ / ₄	55 ³ / ₄	55 ³ / ₄	
Clear Door Opening, Height/Width	23 x 22	23 x 22	23 x 22	
Capacity Net (cubic feet)	8.4	18.3	18.3	
No. of Door(s)	1	2	2	
No. of Shelves	2	4	4	
Shelf Area (square feet)	8.5	18.6	18.6	
Cabinet Voltage	115/60/1	115/60/1	115/60/1	
Feed Wires	2	2	2	
Condensing Unit Voltage	115/60/1	115/60/1	_	
Condensing Unit Size (HP)	1/3	1/2	_	
Total Amperes	11.6	15.5	_	

Crated dim. & wts.	Ht.	Width	Depth	Cu. Ft. Lbs
One Section	34 1/4	56 ¹ / ₄	38 3/4	43.1 470
Two Section	34 1/4	83 1/4	38 3/4	63.9 525

FOR REMOTE MODELS - Substitute an "R" for the "S" in suffix. For example: Model UFS-1D-\$7 (self-contained) would be UFS-1D-\$7 remote cabinet. Air circulating fans, expansion valve and plasticized coil are provided. Condensing units not supplied. The following units are recommended with $^1/^2$ " O.D. Suction line, $^1/^4$ " O.D. Liquid line.

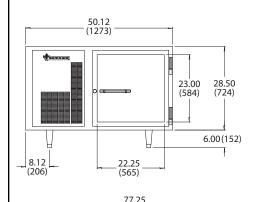
REMOTE REFRIGERATION

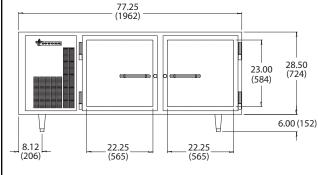
	Cond. Unit	BTUH	Cabinet	Amps
Two Section	1/2 H.P.	2160	115/60/1	5.4

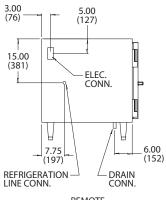
Dimensional tolerance ± 1/4" Metric dimensions (MM)

NOTE: If cabinet is located directly against wall and/or under low ceiling, a minimum clearance of 2" is required.

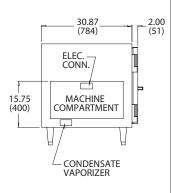
We reserve the right to change specifications and product design without notice. Such revisions do not entitle the buyer to corresponding changes, improvements, additions or replacements for previously purchased equipment.











SELF CONTAINED LEFT END SIDE VIEW

Continuous product development may necessitate specification changes and design without notice.



Victory participates in the KCL CADalog, the most current source of CAD symbols for foodservice designers worldwide. Symbols include standard equipment in plan, side, front and 3-D views, layered for FEDA/FCSI recommended guidelines.

Free Manuals Download Website

http://myh66.com

http://usermanuals.us

http://www.somanuals.com

http://www.4manuals.cc

http://www.manual-lib.com

http://www.404manual.com

http://www.luxmanual.com

http://aubethermostatmanual.com

Golf course search by state

http://golfingnear.com

Email search by domain

http://emailbydomain.com

Auto manuals search

http://auto.somanuals.com

TV manuals search

http://tv.somanuals.com